

How to enter price for Rim Trading Bord

Oct, 2020

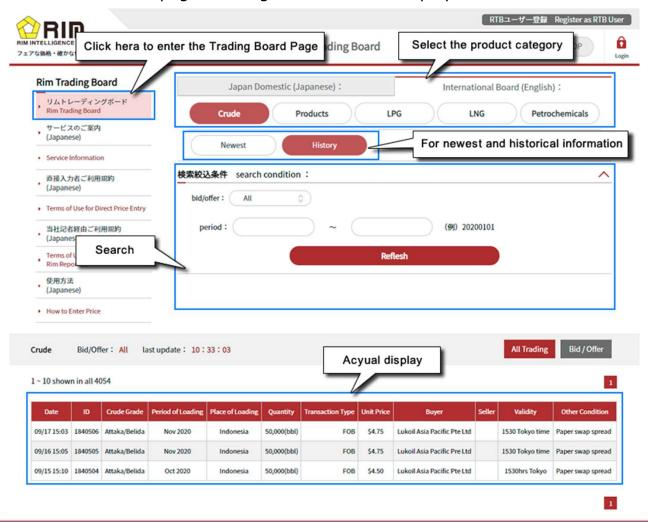
Rim Intelligence Co.





1. Trading Board Page

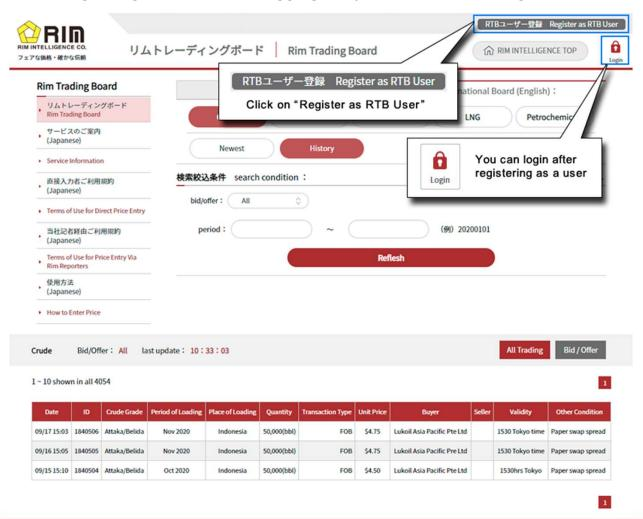
This is the main page. Trading in formation is displayed.





2. User Registration

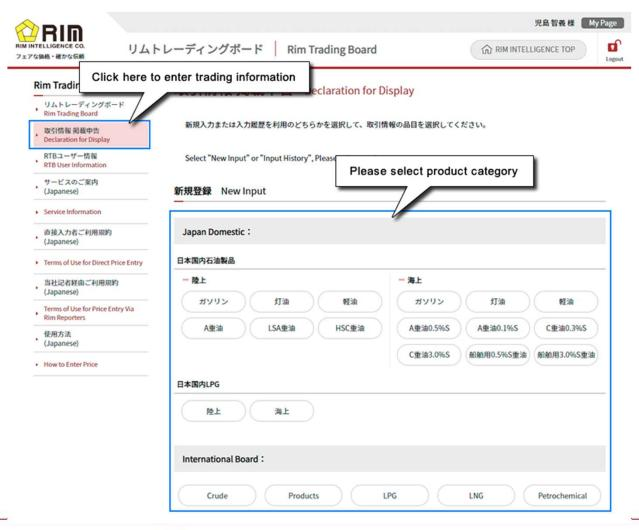
After registring as a user and logging-in, you can enter trading inform action.





3. Declaration for Display of Trading Information

Enter trading information(after logging-in)





リムトレーディングボード

Rim Trading Board





Rim Trading Board	取引情報 掲載申告 / Declaration for Display	
リムトレーディングボード Rim Trading Board		Enter trading information
取引情報 掲載中告 Declaration for Display	Enter trade information. International Crude	and press "Confirm"
RTBユーザー情報 RTB User Information		
サービスのご案内 (Japanese)	Buy, Sell required	Bid Offer Deal done
Service Information	Buyer	
直接入力者ご利用規約 (Japanese)	Seller	
Terms of Use for Direct Price Entry		
当社記者経由ご利用規約 (Japanese)	Crude Grade	
Terms of Use for Price Entry Via Rim Reporters	Place of Loading/Delivery required	
使用方法 (Japanese)	Period of Loading/Delivery	
How to Enter Price		
	Quantity(bbl) required	WYou can enter up to two decimal digits.
	Transaction Type required	FOB CFR DES
	Unit Price/bbl required	Fixed Floating
	Validity	
	Other Condition	
	Post Time	* Where time is not specified, if will be reflected immediately. Please : Please



Confirm



4. RTB user Information

To see User Information and Trading Information entered. You can also change your password here.

